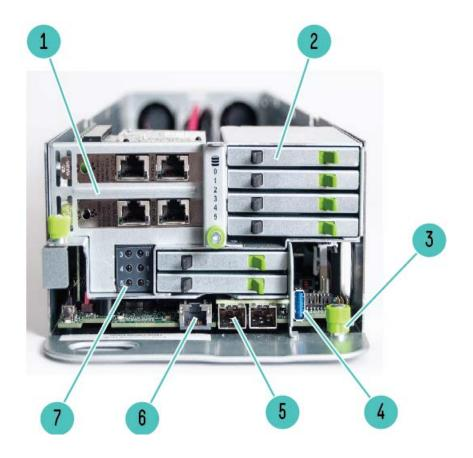
#### **Overview**

### **HPE Cloudline CL7100 Server**

The HPE Cloudline CL7100 Server is Open Compute Compliant and is designed for service providers that need very high density compute platforms for Open Rack deployment. The CL7100 is based upon the OCPv1 (Open Compute Project) specification and utilizes industry standard Intelligent Platform Management Interface (IPMI). The CL7100 is built on a RackScale Architecture and has a highly efficient rack level power and cooling system. The Cloudline CL7100 is a 2 OU (Open Unit) sled severer featuring Intel® Xeon® E5-2600v4 series processors.




#### Front Sled view:

- 1. 2x PCI-E Slots
- 2. 6x Removable SSDs
- 3. Sled Release Lever
- 4. USB 3.0 Port
- 5. OCP Networking Mezzanine Card
- 6. RJ-45 Management Port (IPMI)
- 7. Drive Activity LED Panel




# Overview



### Rear view:

- 1. 12V DC blind mate Power Connector
- 2. 2x Hot Plug Fan Modules
- 3. Fan failure LED



# Internal Sled view:

- 1. 16x DDR4 DIMM Slots
- 2. SSD Drive Cage
- 3. PCI-E Risers
- 4. 2x Intel Xeon E5-2600 v4 CPUs
- 5. 12V DC Blind Mate Connector
- 6. Hot Swap Fan Modules

#### Standard Features

**Processor**NOTE: For more information regarding Intel Xeon processors, please see the

following <a href="http://www.intel.com/xeon">http://www.intel.com/xeon</a>.

**NOTE:** Up to 2 processors supported. Mixing different processor models is not supported.

Intel® Xeon® processor E5-2600 v4 product family

Model	CPU frequency	Cores	L3 Cache	TDP	QPI	DDR4 Maximum Speed
E5-2695v4	2.1GHz	18	45MB	120W	9.6GT/s	2400 MHz
E5-2680v4	2.4GHz	14	35MB	120W	9.6GT/s	2400 MHz
E5-2660v4	2.0GHz	14	35MB	105W	9.6GT/s	2400 MHz
E5-2620v4	2.1GHz	8	20MB	85W	8.0GT/s	2133 MHz
E5-2609v4	1.7GHz	8	20MB	85W	6.4GT/s	1866 MHz
E5-2603v4	1.7GHz	6	15MB	85W	6.4GT/s	1866 MHz

**Chipset** Intel® C610 Series Chipset

NOTE: For more information regarding Intel chipsets, please see the following URL:

http://www.intel.com/products/server/chipsets/

**Upgradeability** Upgradeable to 2 processors (40 Cores)

Up to 16 DIMM slots available for higher Memory capacity OCP Mezzanine connector for 40 Gigabit networking options

6 SFF Drive Bay

**On System** iBMC ASPEED AST2400 with KVM Support

Management Processor

**Memory** Industry Standard DDR4 Registered (RDIMM)

DIMM Slots Available 16 (8 DIMM slots per processor, 4 channels per processor, 2 DIMMs per channel) Maximum Capacity 1024GB ( $16 \times 64GB$  RDIMM) 8GB/16GB/32GB/64GB DDR4 up to 2400MT/s

**Memory Protection** Advanced ECC

Advanced ECC uses single device data correction to detect and correct single and all multibit error that occurs

within a single DRAM chip.

Online spare

Memory online spare mode detects a rank that is degrading and switches operation to the spare rank.

Expansion Slots depending on model

Expansion Slots #	Technology	Bus Width	Connector Width	Form Factor	Notes
OCP Mezz	PCle 3.0	x8	x8	OCP	CPU 0, depends on the motherboard
Slot1	PCIe 3.0	x8	x8	HH/HL	CPU 0
Slot2	PCIe 3.0	x16	x16	HH/HL	CPU 1

NOTE: Bus Width data indicates the number of physical electrical lanes running to the connector.

Internal Storage Devices depending on

Hard DrivesUp to 6 SFF SSD

**Maximum Internal** 

**Storage** 

model

Hot Plug SFF SSD 10.74 TB 6 x 1.79 TB

Power Supply

One of the following depending on model

**System Fans** 

2 Fans, hot-swap

None

**Interfaces** Network ports None embedded

Page 3

#### Standard Features

OCP NIC ports 2x ports (for OCP NIC Mezzanine card)

IPMI management port Dedicated 10/100M LAN port and shared 1GbE/10GbE LAN port

USB 3.0 Ports 1 front

Operating Systems

Test

Red Hat Enterprise Linux (RHEL)

RHEL 7.0 (latest version) CentOS 7.0 (latest version)

Cent OS

Windows Server 2012 R2 (Datacenter, Standard, Essentials, Foundation, HyperV, Storage)

VMware ESXi 5.5.0 U2d VMware ESXi 6.0 U1 ACPI 2 0b Complaint

Industry Standard Compliance ACPI 2.0b Complaint
PCIe 3.0 Complaint

PXE Support WOL Support USB 3.0 Support

**Graphics** Integrated PCIe VGA/2D Controller via ASPEED 2400 BMC, 1600 x 1200 @ 60Hz (32 bpp)

**Form Factor** 20U Rack form factor

3.46" x 6.85"Height x 36.08" (8.8cm) Width x 17.4cm x 91.7cm) Length

**Security** Power-on password

Administrator's password

UEFI

Warranty

This product is covered by a global limited warranty and supported by Hewlett Packard Enterprise Services. The Limited Warranty Period for a Hewlett Packard Enterprise hardware Product is a specified, fixed period commencing on the date of purchase. Your HPE Limited Warranty may include a parts only warranty service. Under the terms of parts only service, Hewlett Packard Enterprise will provide replacement parts free of charge. If Hewlett Packard Enterprise carries out the repair, labor and logistics costs are at your expense.

Hardware support and is available for 3 years from date of purchase. Support for software and initial setup is available for 90 days from date of purchase. Enhancements to warranty services are available through HPE Care Pack services or customized service agreements. Hard drives have either a one year or three year warranty; refer to the HPE Cloudline Servers and Options Global Limited Warranty and Technical Support for details.

**NOTE:** Server Warranty includes 3 year five (5) day Parts response time, 0-Years Labor, 0-Years Onsite support. Addition information regarding worldwide limited warranty and technical support is available

## at <a href="http://www.hp.com/support/cloudline\_warranty\_en">http://www.hp.com/support/cloudline\_warranty\_en</a>

Response time: Response times are based on local standard business days and working hours. Unless otherwise stated, all responses are measured from the time the customer calls until Hewlett Packard Enterprise has either established a mutually acceptable time for support to be performed, or Hewlett Packard Enterprise has begun to provide support or remote diagnostics. Response time is based on commercially reasonable effort. In some countries and under certain supplier constraints, response time may vary. If your location is outside the customary service zone, response time may be longer or there may be an additional charge. Contact your local Hewlett Packard Enterprise service organization for response time availability in your area.

## Warranty

**HPE Support Services** 

HPE Technology Services delivers confidence, reduces risk and helps customers realize agility and stability. Connect to Hewlett Packard Enterprise to help prevent problems and solve issues faster. Our support technology lets you to tap into the knowledge of millions of devices and thousands of experts to stay informed and in control, anywhere, any time.

Protect your business beyond warranty with HPE Support Services HPE Support Services enable you to order the right service level, length of coverage and response time as you purchase your new server, giving you full entitlement for the term you select.

Standard Support recommendation

Connect to Hewlett Packard Enterprise for faster problem resolution. Cloudline Support Services provides hardware onsite response. Simplify your support experience and make Hewlett Packard Enterprise your first call for hardware or software questions.

**Parts and Materials** 

Hewlett Packard Enterprise will provide HPE-supported replacement parts and materials necessary to maintain the covered hardware product in operating condition, including parts and materials for available and recommended engineering improvements. Parts and components that have reached their maximum supported lifetime and/or the maximum usage limitations as set forth in the manufacturer's operating manual, product QuickSpecs, or the technical product data sheet will not be provided, repaired, or replaced as part of these services. The defective media retention service feature option applies only to Disk or eligible SSD/Flash Drives replaced by Hewlett Packard Enterprise due to malfunction.

For HPE Cloudline spare parts replenishment, see the Hewlett Packard Enterprise website: <a href="http://www.hp.com/support/cloudline\_parts">http://www.hp.com/support/cloudline\_parts</a>

**HPE Cloudline CL7100 Server** QuickSpecs

# Configuration Information - Factory Integrated Models for E5-2600

This section lists some of the steps required to configure a Factory Integrated Model. To ensure only valid configurations are ordered, Hewlett Packard Enterprise recommends the use of a Hewlett Packard Enterprise approved configurator. Contact your local sales representative for information on configurable product offerings and requirements.

- 1. Factory Integrated Models must start with a CTO Server.
- 2. FIO indicates that this option is only available as a factory installable option.
- 3. All Factory Integrated Models will be populated with sufficient hard drive blanks
- 4. Some options may not be integrated at the factory. Contact your local sales representative for additional information.

# Step 1: Base Configuration (choose one of the following configurable models)

in tenedate one of the following configurable inforces,				
HPE CL7100 G3				
6 SFF				
Configure-to-order Server				
855428-B21				
2 (optional) up to 135W				
16 DIMM slots for RDIMM DDR4 Memory				
Intel Chipset SATA (Standard)				
(1) PCIe x16 Gen3 slot for 1x HHHL add-on card				
(1) PCle x8 Gen3 slot for 1x HHHL add-on card				
(1) PCIe x8 Gen3 OCP NIC Mezzanine slot for OCP NIC card				
6 SFF Hot Plug				
1 x OCP mezzanine slot				
2 hot swap fans				
ASPEED 2400, IPMI v2.0 compliant, on board "KVM over IP" support				
None				
1 USB 3.0 Ports front				

#### Step 2: Choose Required Options (only one of the following from each list unless otherwise noted)

HPE Processors 1	<b>NOTE:</b> Select up to two (2)	Processors. Processor or	ne and two have the sa	ame heatsinks
------------------	-----------------------------------	--------------------------	------------------------	---------------

#### Segmented Optimized - E5-2600v4 series Processors HPE CL Intel® Xeon® E5-2695v4 (2.1GHz/18-core/45MB/120W) FIO Kit 857635-L21 Advanced - E5-2600v4 series Processors HPE CL Intel® Xeon® E5-2680v4 (2.4GHz/14-core/35MB/120W) FIO Kit 847792-L21 HPE CL Intel® Xeon® E5-2660v4 (2.0GHz/14-core/35MB/105W) FIO Kit 847798-L21 Standard - E5-2600v4 series Processors 848499-L21

HPE CL Intel® Xeon® E5-2620v4 (2.1GHz/8-core/20MB/85W) FIO Kit

Basic - E5-2600v4 series Processors

HPE CL Intel® Xeon® E5-2609v4 (1.7GHz/8-core/20MB/85W) FIO Kit 857634-L21 HPE CL Intel® Xeon® E5-2603v4 (1.7GHz/6-core/15MB/85W) FIO Kit 847824-L21

NOTE: If two processors are desired, select one xxxxxx-L21 and one xxxxxx-B21.

**NOTE:** Up to 2 processors supported. Mixing different processor models is not supported. NOTE: DDR4 speed is the maximum memory speed of the processor. Actual memory speed may depend on the quantity and type of DIMMs installed.

**HPE Processors 2** NOTE: Select up to two (2) Processors, Processor one and two have the same heatsinks

### Segmented Optimized - E5-2600v4 series Processors

HPE CL Intel® Xeon® E5-2695v4 (2.1GHz/18-core/45MB/120W) FIO Kit 857635-B21

Advanced - E5-2600v4 series Processors

# Configuration Information - Factory Integrated Models for E5-2600

	HPE CL Intel® Xeon® E5-2680v4 (2.4GHz/14-core/35MB/120W) FIO Kit	847792-B21
	HPE CL Intel® Xeon® E5-2660v4 (2.0GHz/14-core/35MB/105W) FIO Kit	847798-B21
	Standard - E5-2600v4 series Processors	
	HPE CL Intel® Xeon® E5-2620v4 (2.1GHz/8-core/20MB/85W) FIO Kit	848499-B21
	Basic - E5-2600v4 series Processors	
	HPE CL Intel® Xeon® E5-2609v4 (1.7GHz/8-core/20MB/85W) FIO Kit	857634-B21
	HPE CL Intel® Xeon® E5-2603v4 (1.7GHz/6-core/15MB/85W) FIO Kit	847824-B21
HPE Heatsink	NOTE: Each processor needs a dedicated heatsink	
	HPE CL7100 G3 Processor Heatsink	864856-B21
HPE Memory	<b>NOTE:</b> The following memory is supported by the E5-2600v4 series Processors.	
DDR4-2400	HPE CL 16GB (1x16GB) Dual Rank x4 DDR4-2400 CAS-15-15-15 Registered Memory Kit	851005-B21
	HPE CL 32GB (1x32GB) Dual Rank x4 DDR4-2400 CAS-15-15-15 Registered Memory Kit	851007-B21
	HPE CL 64GB (1x64GB) Dual Rank x4 DDR4-2400 CAS-15-15-15 Registered Memory Kit	859992-B21
	<b>NOTE:</b> Select one or more memory. A minimum of two memory kits are required if server is configured with two processors.	

NOTE: If only one processor is installed, only half of the total DIMM slots are available. When

NOTE: Depending on the memory configuration and processor model, the memory speed

# **Step 3: Choose Additional Options**

**NOTE:** Some options may not be integrated at the factory. To ensure only valid configurations are ordered, Hewlett Packard Enterprise recommends the use of a Hewlett Packard Enterprise approved configurator. Contact your local sales representative for additional information.

populating with two processors, all DIMM slots are available.

may run at 2400MHz, 2133MHz or 1866MHz.

HPE Storage	HPE CL LSI SAS 9380-4i4e Card Kit	860000-B21
Controllers	HPE CL LSI Mega Raid SAS 9341-8i Kit	859910-B21
	HPE CL LSI Mega Raid SAS 1G 93612-8i Kit	859912-B21
	HPE CL LSI 9300-8i SAS HBA Kit	859916-B21
	HPE CL PMC-ASR-8885 Raid Controller Card	860004-B21
	HPOE CL LSI SAS 9300-8e Card	851320-B21
	HPE CL PMC AFM-700 Super Cap Kit	860046-B21
<b>HPE Drives</b>	Hot Plug SFF SSD	
	HPE CL 256GB 6G SATA SFF VE SNDK SSD KIT	851019-B21
	HPE CL 960GB 6G SAT SM-pm863 VE SSD Kit	858337-B21
	HPE CL 1.6TB 6G SATA RI-2 Int SSD Kit	872624-B21
<b>HPE M.2 Drives</b>	HPE CL 128GB M.2-2280 SATA MLC-HY SSD Kit	858311-B21
<b>HPE Networking</b>	HPE CL Eth X520-DA2 10Gb PCle Adapter Kit	859908-B22
	HPE CL 2-port 25G Ethernet OCP Mezz MX Kit	847936-B21
	HPE CL 2-port 40G Ethernet NSCI OCP MEX MEL Kit	847934-B21
	HPE CL Ethnet 10Gb 2 Pt SFP+OCP Mezz Kit	851279-B21

#### Memory

Memory Subsystem Architecture

General Memory Population Rules and Guidelines Each Intel® Xeon® E5-2600v4 family processor socket contains four memory channels per installed processor with two DIMM per channel for a total of eight (8) DIMMs or a grand total of sixteen (16) DIMMs for the server.

Install DIMMs only if the corresponding processor is installed.

If only one processor is installed in a two processor system, only half of the DIMM slots are available.

To maximize performance, it is recommended to balance the total memory capacity between all installed processors and load the channels similarly whenever possible.

When two processors are installed, balance the DIMMs across the two processors.

DIMMs of different speeds may be mixed in any order; the server will select a common optimal speed. The maximum memory speed is a function of the memory type, memory configuration, and processor model.

The maximum memory capacity is a function of the memory type and number of installed processors.

# DIMM slot and configuration diagram

		CPU 0		CPU 1
Channel #	Slot #	Population Order	Slot #	Population Order
Channal 7	A4	5	B4	6
Channel 3	A7	13	В7	14
Cl. I.	A6	7	B6	8
Channel 4	A8	15	B8	16
Channel 2	A2	3	B2	4
	A3	11	В3	12
Charanal 1	AO	1	BO	2
Channel 1	A1	9	B1	10

# Memory Bandwidth and Capacity

[DIMM Type]	Registered Dimms (RDIMMs)				
DIMM Rank	Single R	ank	Dual Rank		
DIMM Capacity	4GB 8GB 16GB 3		32GB		
Voltage	Standard Voltage 1.2V				
16 slot servers	16				
MAXIMUM CAPACITY (GB)	B) 64 128 256		512		

# Memory Speed by Processor

Processor Models	Supported Memory Speeds
E5-2603v4, E5-2609v4	1866MHz
E5-2620v4	2133MHz
E5-2660v4, E5-2680v4, E5-2695v4.	2400MHz

NOTE: Capacity references are rounded to the common gigabyte (GB) values.

- 2GB = 2,048MB
- 4GB = 4.096MB
- 8GB = 8,192MB
- 16GB = 16,384MB
- 32GB = 32,768MB
- 64GB = 65.536MB

# **Technical Specifications**



# **Drive Numbering Front view:**

6X SFF Hot Pluggable Drive Bays. Drive 0 is upper right hand side then next drive down is Drive 1, then Drive 2 etc

# **Technical Specifications**

**System Unit Dimensions** 3.46" x 6.85" x 36.08" (8.8cm x 17.4cm x 91.7cm)

 $(H \times W \times D)$ 

Weight Maximum: 19.44 lbs. (8.82 kg)

(approximate) (all hard drives, power

supplies, and processors

installed

Minimum: 16.1 lbs. (7.32 kg)

(one hard drive, power supply, and processor

installed)

System Inlet Standard Operating

Temperature Support

perating 10° to 35°C (50° to 95°F)

Non-operating -40° to 70°C.

Relative Humidity Operating 50% to 80% relative humidity (Rh)

Non-operating 50% to 90% relative humidity (Rh))

(non-condensing)

Altitude Non-operating 9144 m (30,000 ft). Maximum allowable altitude change rate

is 457 m/min (1500 ft/min).

# **Summary of Changes**

Date	Version History	Action	Description of Change
27-Mar-2017	From version 4 to 5	Updated	Updated Configuration Information section
13-Feb-2017	From version 3 to 4	Updated	Add HPE CL 1.6TB 6G SATA Read Intensive solid state drive
9-Dec-2016	From version 2 to 3	Changed	Remove some SKU's from the QuickSpecs
7-Oct-2016	From version 1 to 2	Updated	Update the entire QuickSpecs sections
6-Jun-2016	Version 1	Created	Create QuickSpecs HPE Cloudline CL7100 Server



Sign up for updates

© Copyright 2017 Hewlett Packard Enterprise Development LP. The information contained herein is subject to change without notice. The only warranties for Hewlett Packard Enterprise products and services are set forth in the express warranty statements accompanying such products and services. Nothing herein should be construed as constituting an additional warranty. Hewlett Packard Enterprise shall not be liable for technical or editorial errors or omissions contained herein.

Intel® and Xeon® are registered trademarks of Intel Corporation in the U.S. and other countries.

Microsoft®, Windows®, and Windows Server® are U.S. registered trademarks of the Microsoft group of companies.



For hard drives, 1GB = 1 billion bytes. Actual formatted capacity is less

c05065973- 15591 - Worldwide - V5 -27 -March-2017